# METAL HALIDE LAMP

# **CMI-TD 70W WDL/UVS**



## **DIMENSIONS (mm)**

117.6 -4 mm

22 max

Mercury Content: 3.8 mg Cap: Rx7s (IEC 60061-1)

Bulb: UV-stop quartz glass clear, tubular

		Magnetic Gear			Electronic Gear		
		NOM.	MIN.	MAX.	NOM.	MIN.	MAX.
ELECTRICAL DATA:							
Lamp wattage	(W r.m.s.)	67			70		
Lamp voltage	(V r.m.s.)	85	75	95	80	70	90
Lamp current	(A r.m.s.)	0.99			0.88		
Lamp warm-up current	(A r.m.s.)		0.98	1.96		0.86	1.72
Lamp inrush current	(A peak)			19.6			
OPERATING CONDITION	<u>IS:</u>						
Burning position		horizontal			horizontal		
Fixture type		closed with protective shield			closed with protective shield		
Ballast type		Metal Halide/High Pressure Sodium choke ballast rated for 70 W, .98 A			Electronic LFSW ballast for 70 W		
Ignitor pulse height	(kV <sub>peak</sub> )		3.0	5.0		3.0	5.0
Ignitor pulse width at 90% pe	ak(μs/s)		100			100	
Pinch temperature	(℃)			280			280
Bulb temperature	$(\mathcal{C})$			500			500
Adjacent to cap temperature	(℃)						
LAMP LIFE:							
Rated average life	(h)	15000			15000		
Life to 10% failures	(h)	9000		9000			
PHOTOMETRIC DATA*:							
Initial luminous Flux	(lm)	6200			6500		
Luminous efficacy	(Im/W)	93			93		
Correlated colour temp.	(K)	3000			3000		
Colour rendering index		85			86		
Colour point (x,y)		(.343,.398)	)		(.343,.398	)	
* Data for horizontal burning position after 100 h ageing							

### **APPLICATION**

Lamps comply with the requirements of IEC publications 61167, 62035 and 62471. Electromagnetic ballasts must comply with IEC 60923 and electronic ballasts with IEC 61167, annex G. Ignitors used must be in accordance with IEC 60927 and luminaires with IEC 60598-1. Lamp inspection is performed in accordance with IEC 60410. The luminaire must be provided with a safety screen (shattering and UV). Because of a possible risk of abnormal operation at the end of life, thermally protected balalsts must be used.

Issued by : TIENEN
Date : 31.03.2012
Revision date : 09.08.2013

**DATA SHEET** 

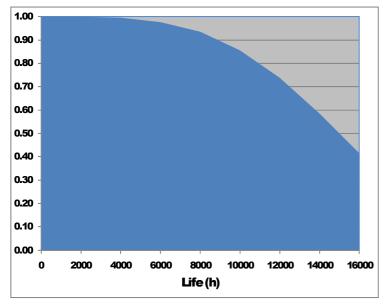
Specification N° Supersedes Page 1 of 1 : 43\70\73 **/**D : 43\70\73/C



# METAL HALIDE LAMP

# **CMI-TD 70W WDL/UVS**

### **SURVIVAL RATE**



8000h

0.93

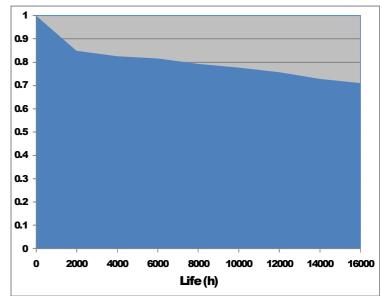
12000h

0.74

16000h

0.42

	.UM		B 4 A	1117			$\sim$
	1 11//1	$-\mathbf{N}$	МΙΔ	INI	$-\mathbf{N}$	$\Delta N$	IC : -
_	. WIVI					$\neg$	



2000h	4000h	6000h	8000h	12000h	16000h
0.85	0.83	0.82	0.79	0.76	0.71

## LAMP SPECTRUM

4000h

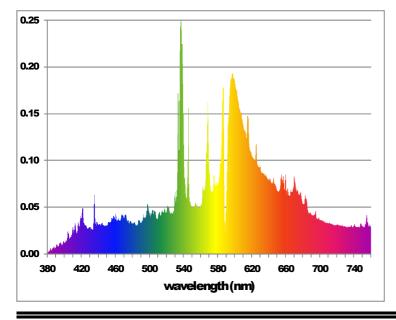
0.99

6000h

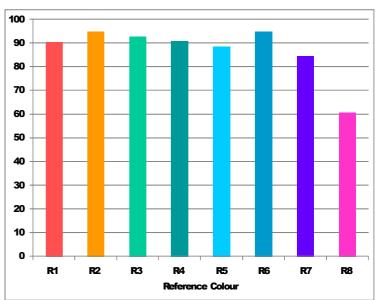
0.98

2000h

1.00



### **COLOUR RENDERING**



### **DIMMING CONDITIONS**

Sylvania CMI lamps can be dimmed with negligible impact on performance creating the potential for for flexible light levels and reduced energy consumption. Dimming is supported on electronic square wave ballasts and magnetic systems that can maintain the open circuit voltage. Square wave operation is recommended. Dimming causes a reduction of light and some colour change.

We advise to start the lamps at full power and to hold this for 15 minutes before reducing the power. To avoid extinguishing the power should be adjusted gradually taking a few minutes to reach the final dimming condition. Square wave dimming down to 65% of the rated power will have negligible impact on performance, dimming down to 50% of the rated power can affect lumen maintenance and colour appearance.

Dimming by means of voltage on magnetic systems is not advised as this increases the chance of lamp extinguishing. Dimming by phase-cutting on magnetic systems is not allowed. Instant dimming on magnetic systems by adding an impedance is suggested down to 70% of the rated power but the average life can be reduced

90 % power=90 % rated lumens 70% power=60 % rated lumens 50% power=45 % rated lumens

Issued by : TIENEN
Date : 31.03.2012
Revision date : 09.08.2013

**DATA SHEET** 

Specification No Supersedes Page 1 of 1 : 43\70\73 /D : 43\70\73/C

