METAL HALIDE LAMP

CMI-TC 35W WDL/UVS



DIMENSIONS (mm)

85 max 17 max 52±1

Mercury Content: 4.5 mg Cap: G8.5 (IEC 60061-1)

Bulb: UV-stop quartz glass clear, tubular

		Magnetic Gear			Electronic Gear		
		NOM.	MIN.	MAX.	NOM.	MIN.	MAX.
ELECTRICAL DATA:							
Lamp wattage	(W r.m.s.)	36			39		
Lamp voltage	(V r.m.s.)	85	75	95	80	70	90
Lamp current	(A r.m.s.)	0.53			0.49		
Lamp warm-up current	(A r.m.s.)		0.53	1.06		0.46	0.92
Lamp inrush current	(A peak)			10.6			
OPERATING CONDITION	IS:						
Burning position		vertical			vertical		
Fixture type		closed with protective front glass			closed with protective front glass		
Ballast type		Metal Halide/High Pressure Sodium choke ballast rated for 35 W, .53 A			Electronic	LFSW ballas	t for 35 W
lgnitor pulse height	(kV _{peak})		3.0	5.0		3.0	5.0
Ignitor pulse width at 90% pe	ak(μs/s)		100			100	
Pinch temperature	(℃)			250			250
Bulb temperature	(\mathcal{C})			450			450
Adjacent to cap temperature	(\mathcal{C})						
LAMP LIFE:							
Rated average life	(h)	15000			15000		
Life to 10% failures	(h)	9000			9000		
PHOTOMETRIC DATA*:							
Initial luminous Flux	(lm)	3450			3750		
Luminous efficacy	(lm/W)	96			96		
Correlated colour temp.	(K)	3000			3000		
Colour rendering index		85			86		
Colour point (x,y)		(.434,.398))		(.434,.398)	
* Data for vertical burning position ageing	n after 100 h						

APPLICATION

Lamps comply with the requirements of IEC publications 61167, 62035 and 62471. Electromagnetic ballasts must comply with IEC 60923 and electronic ballasts with IEC 61167, annex G. Ignitors used must be in accordance with IEC 60927 and luminaires with IEC 60598-1. Lamp inspection is performed in accordance with IEC 60410. The luminaire must be provided with a safety screen (shattering and UV). Because of a possible risk of abnormal operation at the end of life, thermally protected balalsts must be used.

Issued by : TIENEN
Date : 31.03.2012
Revision date : 05.03.2014

DATA SHEET

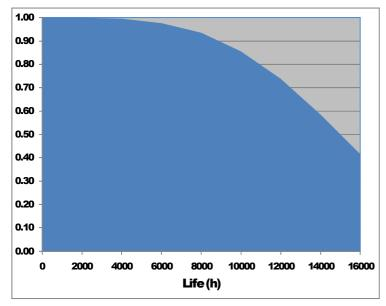
Specification N° Supersedes Page 1 of 1 : 43\70\36 /E : 43\70\36/D



METAL HALIDE LAMP

CMI-TC 35W WDL/UVS

SURVIVAL RATE



8000h

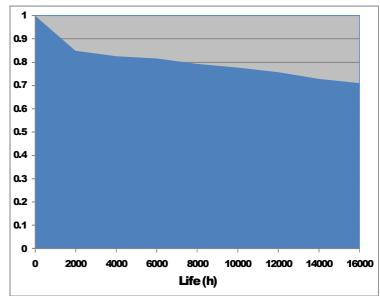
12000h

0.74

16000h

0.42

	.UM		B 4 A	1117			\sim
	1 11//1	$-\mathbf{N}$	МΙΔ	INI	$-\mathbf{N}$	ΔN	IC : -
_	. WIVI					\neg	



2000h	4000h	6000h	8000h	12000h	16000h
0.85	0.83	0.82	0.79	0.76	0.71

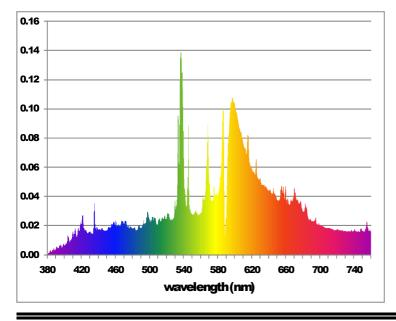
1.00 0.99 0.98 0.93

6000h

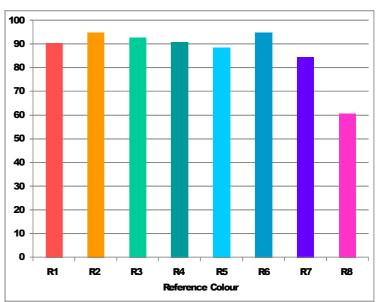
4000h



2000h



COLOUR RENDERING



DIMMING CONDITIONS

Sylvania CMI lamps can be dimmed with negligible impact on performance creating the potential for for flexible light levels and reduced energy consumption. Dimming is supported on electronic square wave ballasts and magnetic systems that can maintain the open circuit voltage. Square wave operation is recommended. Dimming causes a reduction of light and some colour change.

We advise to start the lamps at full power and to hold this for 15 minutes before reducing the power. To avoid extinguishing the power should be adjusted gradually taking a few minutes to reach the final dimming condition. Square wave dimming down to 65% of the rated power will have negligible impact on performance, dimming down to 50% of the rated power can affect lumen maintenance and colour appearance.

Dimming by means of voltage on magnetic systems is not advised as this increases the chance of lamp extinguishing. Dimming by phase-cutting on magnetic systems is not allowed. Instant dimming on magnetic systems by adding an impedance is suggested down to 70% of the rated power but the average life can be reduced.

90 % power=90 % rated lumens 70% power=60 % rated lumens 50% power=45 % rated lumens

Issued by : TIENEN
Date : 31.03.2012
Revision date : 05.03.2014

DATA SHEET

Specification No Supersedes Page 1 of 1 : 43\70\36 /E : 43\70\36/D

